

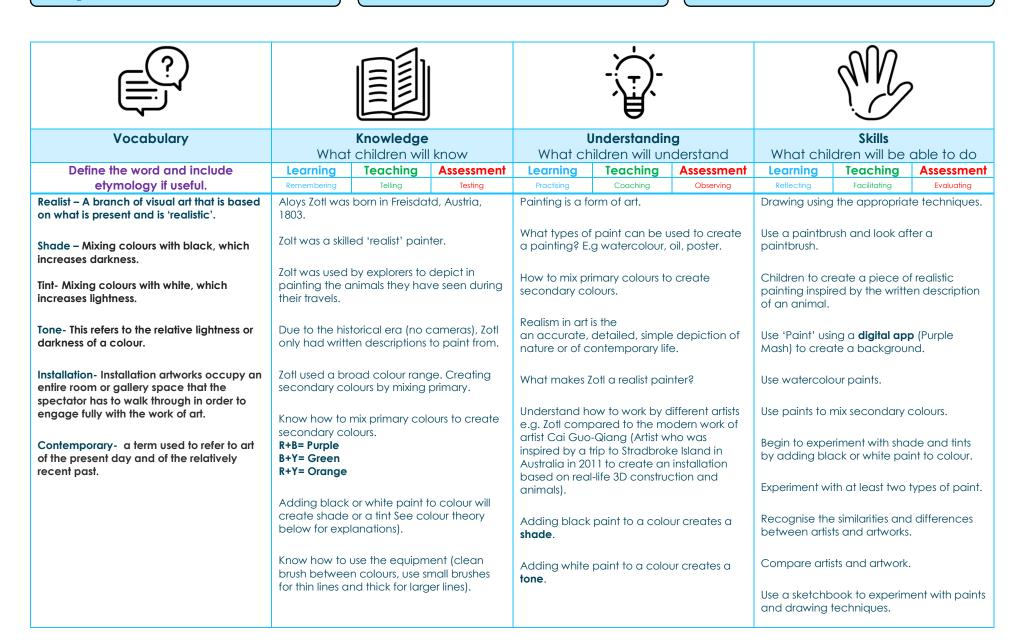
Orton Wistow Primary School - Curriculum Plan

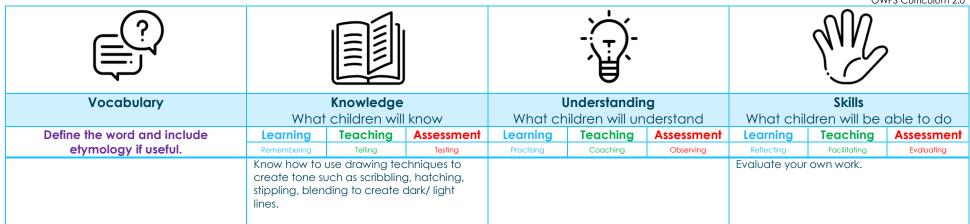


Subject: Art

Year: 2

Term: Autumn





Useful information





Information on artist Aloys Zotl

https://io9.gizmodo.com/how-europeans-imagined-exotic-animals-centuries-ago-ba-1545362205

Information on artist Cai Guo-Qiang



https://www.thisiscolossal.com/2013/11/a-herd-of-99-lifelike-animals-drink-from-a-pool-at-gagoma/

High quality pictures by Zotl's work- These can be zoomed in. https://publicdomainreview.org/collection/the-bestiarium-of-alovs-zotl-1831-1887

A PDF with information and lesson ideas on using shading and tone in painting http://www.coreknowledge.org.uk/resources/Art%20Unit-%20Year%201-%20Colour.pdf

Information on art in the 17th century https://allthatsinteresting.com/baroque-period-artists

Information of tones and shades

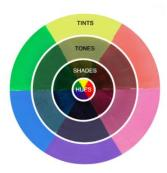
https://www.mybluprint.com/article/hues-tints-tones-shades-all-those-color-terms-are-about-to-get-way-less-confusing

Colour Theory



Secondary Colours: The secondary colours are green, orange and purple. These are created by mixing primary colours Red, blue, yellow) together.

Secondary Colors



Tone: In art, tone refers to the areas of lightness and darkness on an object or colour. How we view tones depends on the surface of the object. Colour tone is created by adding different amounts of white or light colours for light tones.

Shade: Add only black to a hue and you get a shade — which tends to be darker and often more intense than the original colour. Gradually adding different amounts of black, grey or dark colours for darker shades.

Tint: A tint is the opposite of shade- This makes the colour lighter. Gradually adding white to a colour will for you lighter tints.

Introduction to watercolours by Access Art

https://www.accessart.org.uk/introduction to watercolour/



Drawing Skills:

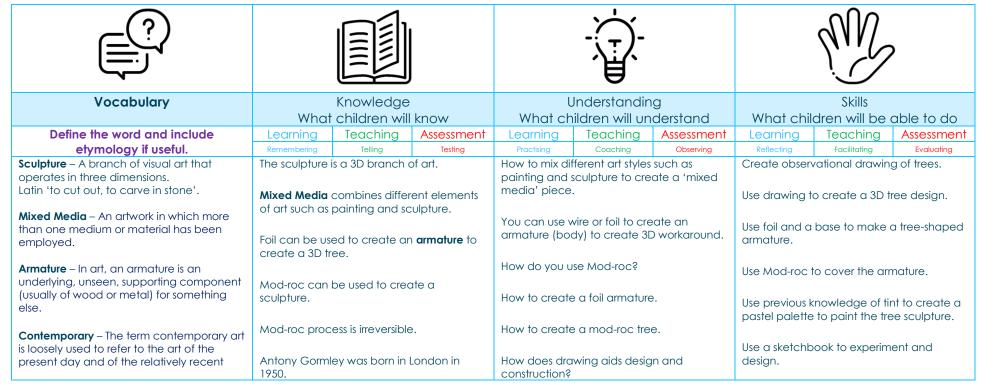
- Draw lines of different sizes and thickness.
- Colour (own work) neatly following the lines.
- Show pattern and texture by adding dots and lines.
- Show different tones by using coloured pencils.

Orton Wistow Primary School - Curriculum Plan

Subject: Art

Year: 2

Term: Spring





past, of an innovatory or avant-garde nature.

Mod-roc- A plaster 'impregnated' bandage that can be wrapped around an armature and dries solid.

Antony Gormley is a **contemporary** large scale sculptor.

Antony Gormley created a sculpture called 'Tree waiting for Godot' inspired by writer Samuel Beckett.

Designs need to be planned before they are constructed.

How to use tint to create a pastel palette.

Create **pastel** colours using paint.

Compare Gormley's 'Tree waiting for Godot' to Andy Goldsworthy's 'Woven Branch Circular Arch'.

Compare the work of two sculptural artists.

Develop ideas and improve on them.

Give critical and positive feedback.

Evaluate own work.

Useful information



ANTONY GORMLEY TREE FOR WAITING FOR GODOT, 2012

ANDY GOLDSWORTHY Woven Branch Circular Arch, Dumfrieshire, 1986

Sculpture

https://www.tes.com/teaching-resource/what-is-sculpture-6186462

Antony Gormley

http://www.antonygormley.com/



https://www.twinkl.co.uk/resource/ks1-all-about-antony-gormley-powerpoint-t-ad-227 http://www.artnet.com/artists/antony-gormley/

Andy Goldsworthy

http://www.artnet.com/artists/andy-goldsworthy/

https://www.twinkl.co.uk/resource/ks1-all-about-andy-goldsworthy-powerpoint-t-ad-225

Art Theory

Drawing Trees

https://www.twinkl.co.uk/resource/cfe2-a-41-cfe-second-winter-art-lesson-1-drawing-winter-trees-powerpoint

How to use Mod-roc

https://www.accessart.org.uk/how-to-use-modroc/

Colour Theory



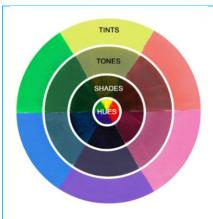
Pastel Colours: A **pastel colour** is any **colour** that has just enough white mixed into it to look pale and soft while maintaining its colourful personality.

Tone: In art, tone refers to the areas of lightness and darkness on an object or colour. How we view tones depends on the surface of the object. Colour tone is created by adding different amounts of white or light colours for light tones.

Shade: Add only black to a hue and you get a shade — which tends to be darker and often more intense than the original colour. Gradually adding different amounts of black, grey or dark colours for darker shades.

Tint: A tint is the opposite of shade- This makes the colour lighter. Gradually adding white to a colour will for you lighter tints.





Drawing Skills:

- Draw lines of different sizes and thickness.
- Colour (own work) neatly following the lines.
- Show pattern and texture by adding dots and lines.
- Show different tones by using coloured pencils.



Orton Wistow Primary School - Curriculum Plan



Subject: Art

Year: 2

Term: Summer











\big 				₩ `			1.00		
Vocabulary	Knowledge What children will know			Understanding What children will understand			Skills What children will be able to do		
Define the word and include			Assessment			Assessment		_	Assessment
etymology if useful.	Learning Remembering	Teaching Telling	Testing	Learning Practising	Teaching Coaching	Observing	Learning Reflecting	Teaching Facilitating	Evaluating
Textiles – A type of cloth or woven fabric.	Textiles is a form o	- 0	155	Textiles use fibres and fabric to create art.			Design a felt square inspired by insects.		
Felt –Cloth made by rolling and pressing wool or another suitable textile accompanied by the application of moisture or heat, which causes the constituent fibres to mat together to create a smooth surface.	Textiles use fabric or fibres to create decorative objects.			Design a piece of work inspired by insects.			Look closely at images of an insect for inspiration.		
	Yumi Okita is a textile artist born in North America.			What makes Yumi Okita a textile artist.			Compare the artwork of Hirst and Okita.		
	Yumi Okita created textile minibeasts.			Understand how Okita uses insects to inspire her work.			Recognise the similarities and differences between artists and artworks.		
Embellish – Make (something) more attractive by the addition of decorative details or features.	Damien Hirst is an artist born in Bristol in 1965.			Hirst used butterflies in his work.			Join two bits of felt using sewing (running		
Fabric – Cloth made by weaving, knitting, or felting fibers: woolen fabrics. the texture of the woven, knitted, or felted material: cloth of a soft, pliant fabric.	Damien Hirst uses insects in his artwork.			Felt is a type of fabric.			stitch).		
	Know that two pieces of material can be joined using a running stitch.			Two layers of felt can be joined using a sewing technique.			Thread a needle.		
							Hand stitch two pieces of fabric together.		
	How to cut felt to follow a planned design.			Fabric can be embellished using a range of objects.			Embellish a piece of felt using a range of buttons, sequins or ribbons (notions).		
	Know how to hand stitch felt.								
	Embellish a piece of textiles.						Use a sketchbook to experiment with designs.		
							Develop ideo	as and improve	on them.
							Give critical and positive feedback to peers.		
							Evaluate wor	k.	

Useful information The work of Yumi Okita



https://www.thisiscolossal.com/2014/07/textile-moth-and-butterfly-sculptures-by-yumi-okita/https://mymodernmet.com/yumi-okita-textile-moths/



Yumi Okita

Okita is an American textile artists who crates insects (moths and butterflies) using textiles.
Okita's creations, replete with fur, eyes, legs, antennae, and finely-embroidered wing patterns, strike a fine balance between artistry and realism. There's a wonderful tension between the beauty of her work and the unsettling creepy-crawly furriness of a giant bug – her creations can reach up to almost a foot in width.

Damien Hirst- Butterfly Mandala

http://www.djfood.org/damien-hirsts-butterly-mandalas/ https://www.tate.org.uk/kids/explore/who-is/who-damien-hirst

Insects in contemporary art

https://theartyteacher.com/artists-who-create-artworks-of-insects/ https://whitecube.com/exhibitions/exhibition/damien hirst masons yard 2019

Damien Hirst

Damien Steven Hirst is an English artist, entrepreneur, and art collector. He is one of the Young British Artists, who dominated the art scene in the UK during the 1990s. He is reportedly the United Kingdom's richest living artist.

Final work





Damien Hirst

Butterfly Mandala 2019

Drawing Skills:

- Draw lines of different sizes and thickness.
- Colour (own work) neatly following the lines.
- Show pattern and texture by adding dots and lines.
- Show different tones by using coloured pencils.

